B143 Metal fitting to fix corner legs

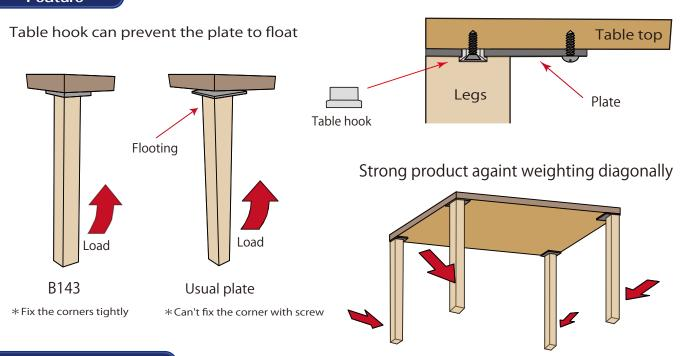




Plate

- Gap used to happen between table top and legs while using table in case of using the former plate when you install legs on the corners of the table. However, using table hook can avoid having gap and can joint table top and legs more tightly at the same time.
- Recommended leg size/60mm square ~ 75mm square
- Material/Plate Steel/Table hook Steel
- ●Finishing/Table hook•Zink plating
 Table hook•Zink
- Recommended installation screw/ Table top side Truss head Diameter 8mm
 Leg side Countersunk head Diameter 5mm
 Table hook Countersunk head Diameter 5mm
- Quntity/200 pcs.

Feature



Metal fitting dimension

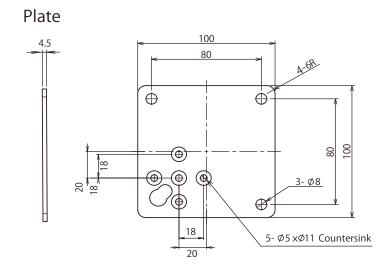
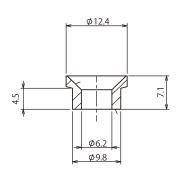
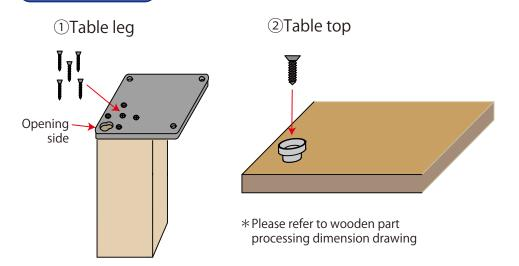


Table hook

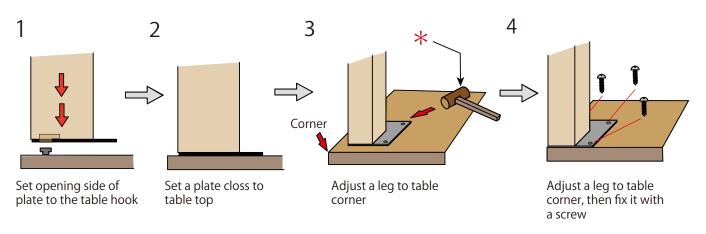


How to install



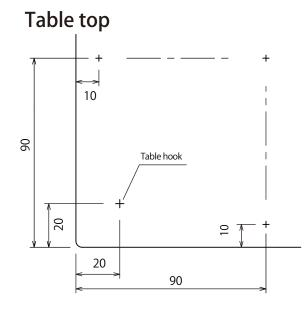
- 1) Install a plate to leg side
- ②Install a table hook to table top side
- *In case that table hook sinks into wooden part because material of table top is soft, usage E204 insert nut D type or E210 insert nut S type is recommended

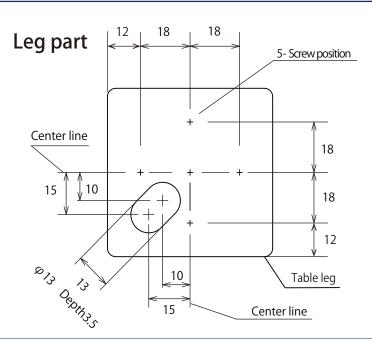
Installation process



*It's designed not to make a gap to prevent rattalling. Push in squeezing into left and right following process 3 when it's hard to adjust to the corner or hit with a wooden hammer not to hurt furniture.

Wooden part processing dimension









Kasukabe branch

3-4-1 Motoasakusa, Taito-ku, Tokyo 111-0041, Japan TEL +81-3-3843-3141 FAX +81-3-3843-3144



