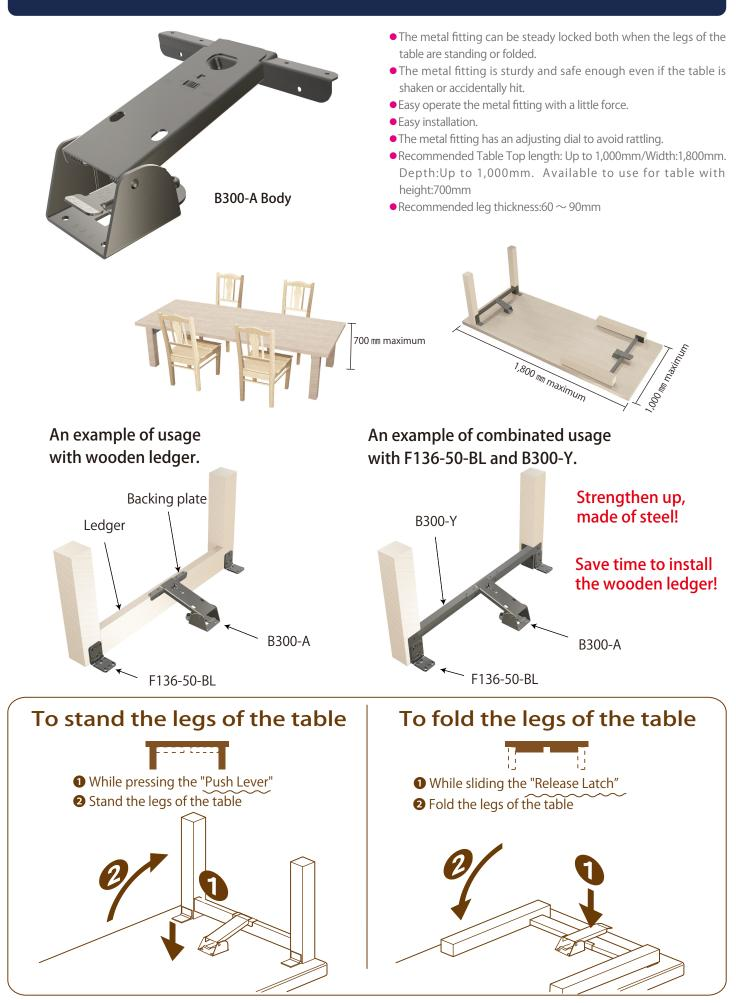
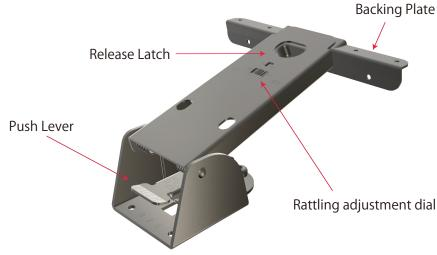
development B300 12 Table leg Metal Fitting with Lock PAT.P



B300-A Body Cable leg Metal Fitting with Lock



- When stored, fold the leg operating "Release Latch".
 - When stand the folded leg, stand the leg pushing "Push Lever"
 - *Use after making sure being locked tightly.

Material

Steel

Product No.

B300-A

- Turn the "Adjustment Dial" to control in case of rattling.
- Available to use for table up to depth:1,000mm and width:1,800mm
- Recommended screw/body:truss, pan head screw 6 ϕ backing plate pan head screw 3ϕ

Finishing

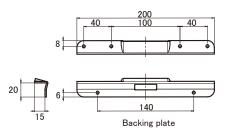
Black baked paint

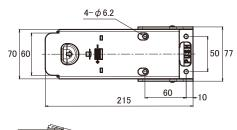
Quantity

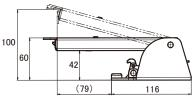
20set % 1table needs 1set



%In case of combinated usage with B300-A and F136-50-BL In case of combinated usage with B300-A and F136-50-BL,B300-Y.







• Use to reinforce long legs.

Save time to install ledger.

heavy stainless.

• Available to use as ledger with

hinge being combinated with

landscape hinge for F136-50-BL

F136-50-BL K2 Landscape hinge for heavy stainless



Head office

- Strong hinge for long legs
- Available to use as a ledger with hinge being combinated with B300-Y.
- Available to use for other places also which need strength except table legs.
- Recommended screw/pan head screw6 ϕ

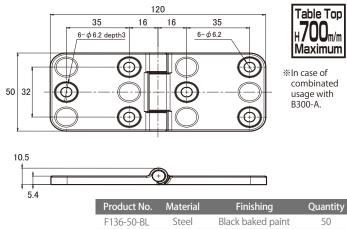
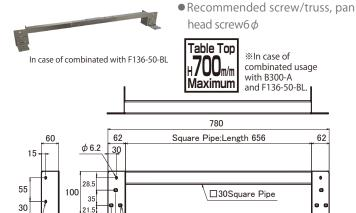


Table Top Maximum

 $2-\phi 6.2$



B300-Y Reinforcement Ledger

 $3-\phi$ 6.2x11.2Long hole

16



62

.

0

METAL FITTING CORPORATION 3-4-1 Motoasakusa, Taito-ku, Tokyo 111-0041, Japan TEL +81-3-3843-3141 FAX +81-3-3843-3144 Kasukabe branch 1-26-20 Kasukabehigashi, Kasukabe-shi, Saitama 344-0062, Japan TEL +81-48-760-3881 FAX +81-48-760-3883

🖂 kanamono@kojima-mf.co.jp