# A120 SLIDE RAIL HP (3 step pulling • pulling out type)



For heavy weight, load capacity **45kgf** type HP series have been released

Suitable for the bottom drawers of the kitchen storage and the desk





#### **Point**

### Point 1 "Smooth movement"

Evolving precision of the machinery and the equipment made it happen much smoother movement

## Point 2 "More secure"

Further improved the great popular K Lever Put "K Lever Cover" as safety mechanism to prepare for a malfunction

### Before improvement





### After improvement



## Point 3 "Reinforce the catching power"

Improving the mold pattern and dimensional accuracy of the catch rubber evolved stabilization and sustainability of the catching power.



### Feature • Advantage ·





### Release Lever

#### When released (up)

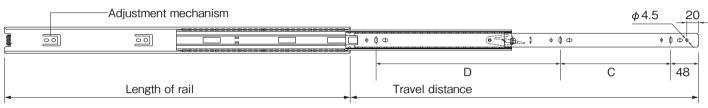


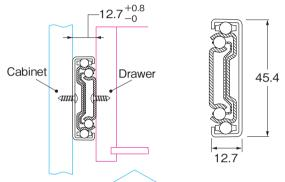
When released (down)

K Lever is KOJIMA's original

Regarding installing and removing of the conventional slide rail, the release lever moved only one way up/down and also needed reverse left/right operation

So, it was difficult to make sure to be released and as a result it made it easy to break by pulling out with unreasonable force.

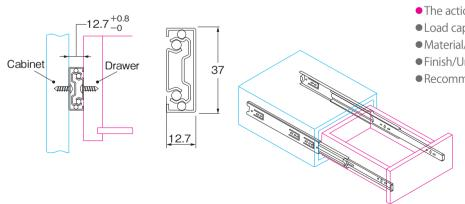




- The action of K Lever enables easy installing and removing
- Load capacity 45kgf/pair
- Material/ Steel
- Finish/Unichrome plating
- Recommended screw: 3.5mm truss

Specific dimension					(Unit: mm)
Product number	Length of rail	Travel distance	C	D	Quantity
A120-250	250	250	160	-	
A120-300	300	302	192	-	
A120-350	350	354	96	256	-
A120-400	400	400		288	
A120-450	450	452	128	352	
A120-500	500	515	160	416	10 pairs
A120-550	550	558	192	448	
A120-600	600	600		512	- - -
A120-650	650	650	224	544	
A120-700	700	705		608	
A120-750	750	755	256	640	

# A110 SLIDE RAIL KP (3 step pulling • pulling out type)



- The action of K Lever enables easy installing and removing.
- Load capacity 25kgf/pair
- Material/ Steel
- Finish/Unichrome plating
- Recommended screw: 3.5mm truss

Specific dimensi	(Unit: mm)		
Product number	Length of rail	Travel distance	Quantity
A110-200	200	213	
A110-250	250	254	
A110-300	300	305	20 pairs
A110-350	350	356	
A110-400	400	406	
A110-450	450	457	
A110-500	500	508	10 pairs
A110-550	550	559	10 pairs
A110-600	600	610	

\*Please have a look at our web-site and catalogue about detail dimension of A120



Head office

3-4-1 Motoasakusa, Taito-ku, Tokyo 111-0041, Japan TEL +81-3-3843-3141 FAX +81-3-3843-3144

1-26-20 Kasukabehigashi, Kasukabe-shi, Saitama 344-0062, Japan TEL +81-48-760-3881 FAX +81-48-760-3883 Kasukabe branch

kojima\_global@kojima-mf.co.jp

